# Academia

### Fume Cupboard Specification

Side Viewing Panels
Aerodynamic Design

\ By-Pass Grille

## 







- Powder coated frame work
- Powder coated support stand with services panel 16mm
- Trespa work base
- 6mm Trespa baffles ( easy removal )
- 6mm Toughened glass sides and front sash for 360 deg viewing
- Counter balanced front sash with aerodynamic handle
- Air By-Pass Grille
- Sash stops at 400mm and 25mm
- 55W fluorescent low energy illumination
- Cold water tap and front control valve
- 100mm dia Vulcathene drip cup c/w bottle trap
- Gas tap and front control valve
- Double switched 13Amp socket outlet
- Light switch
- Low Airflow Alarm Panel

### Academia Fume Cupboards for Schools

The Academia fume cupboard is suitable for educational establishments, schools and colleges.

The fume cupboard offers teaching staff and students a safe, practical and economical solution to practical sciences.

Compliant with Building Bulletin 88 (Rev G9 ). Tested by CLEAPSS.

# Academia

Designed and manufactured in accordance with Energy Efficient Design and Operation of Fume Cupboards Guide 320.

Meets BREAMM Hea 17 and Ene 11 compliance.

Please note a suitable extraction system will be required in order for the fume cupboard to operate correctly, the extract system should be designed and installed to meet the requirements of D.W. 154 and Building Bulletin 88

### **Optional Items**

- Cast epoxy resin work surface
- Stainless steel work surface
- Sinks
- Integral storage cabinet with double lockable doors
- Ventilation to storage cabinet
- PVC Extraction System

Standard Widths	1000mm	1200mm	1500mm
Sash Width	950mm	1150mm	1450mm
Sash Height	400mm	400mm	400mm
Take Off Diameter	200mm	200mm	200mm
Centre from back	200mm	200mm	200mm
Volume of Air Extracted	0.152m3/sec 547m3/hour	0.184m3/sec 662m3/hour	0.232m3/sec 835m3/hour
Pa Loss	60	60	60
Weight	175kg	185kg	200kg
External Dimensions	2000mm(H) x 725mm(D)	2000mm(H) x 725mm(D)	2000mm(H) x 725mm(D)
Internal Dimensions	chamber height 1000mm working depth 650mm	chamber height 1000mm working depth 650mm	chamber height 1000mm working depth 650mm
Service Connections			

Water and Gas	10mm copper	10mm copper	10mm copper
	tails	tails	tails
Drainage	1 ½"	1 ½"	1 ½"
	Vulcathene	Vulcathene	Vulcathene
Power Requirements	230V / 10A	230V / 10A	230V / 10A

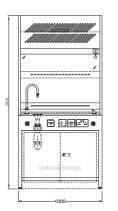
### Fume Cupboard Inspection, Service & Maintenance

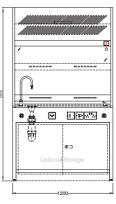
Fume cupboards must be inspected at least every 14 months, or earlier depending on the usage. Our engineers will carry out routine maintenance and service on a complete fume cupboard system, an inspection of all mechanical and electrical components will be made together with face velocity readings. Inspection schedule complies with BS7258 and COSHH (Reg 7 & 9).

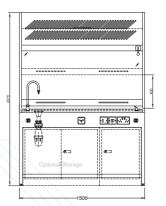
The completed test results are presented to the client.

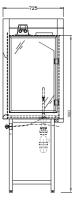
#### **Model Types**

- Academia Fixed Position (Standard)
- Academia D.D.A. compliant on adjustable height support stand
- Academia Semi Mobile with rear vision panel











sales & technical: +44(0) 1423 781101 | sales@fumecupboards-direct.com